

The Model 36-CREZD is a heavy duty chain driven live roller conveyor designed for zero pressure accumulation of products. This conveyor is designed to handle heavily loaded containers, racks, or pallets. Products may be accumulated in zones and released upon request.

Conveying

Surface

Between

Rail Width **Overall**

Frame Width Weight Per Foot

6" Centers

27 3⁄4"

31"

34 1⁄4"

115

31 34"

35"

38 1/4"

123

Total Weight = (Number of Zones x 35) + (OAL x Weight per Foot)

35 ¾"

39"

42 1⁄4"

131

39 3⁄4"

43"

46 1/4"

139

All weights in catalog are conveyor weights only. Accessories, crating, etc. are not included.

43 ¾"

47"

50 ¼"

147

47 ¾"

51"

54 1⁄4"

155

51 34"

55"

58 ¼"

163

55 ¾"

59"

62 1⁄4"

171

Heavy Duty Accumulating Conveyor Zero Pressure Accumulating Type)

- EZDrive[™] System (Individual zone drive)
- EZLogic[®] Accumulation System •
- Chain Driven •
- . Shaft Mounte

179

187

HSF-Type Floo .

	Driven R	ollers		
	Mounted	Drives		
	/pe Floor	Support	Available	
			GEN EZER EZ	ő
	59 ¾"	63 ¾"	U.S. Patent Numbers	
			5,862,907 • 7,243,781 • 7,591,366 • 6,860,38	1
	63"	67"	Other Patents Pending.	
	66 ¼"	70 ¼"		



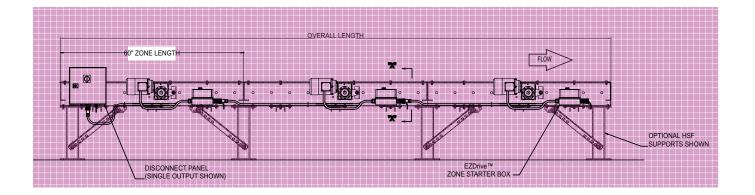
Т	
_	
~	
-	
J	
С	
\sim	
_	
\cap	
.)	
С	
\sim	
Ζ	
<	
П	
~	
С	
\cap	
\sim	
J	
\sim	
_	
\cap	
С	
\mathcal{I}	
2	
\leq	
\leq	
S M P	
S P	
\leq	
МРА	
МРА	
MPAN	
МРА	
MPANY	
MPANY	
MPANY	
MPAN	
MPANY	
MPANY	
MPANY IN	
MPANY IN	
MPANY IN	
MPANY INC	
MPANY	

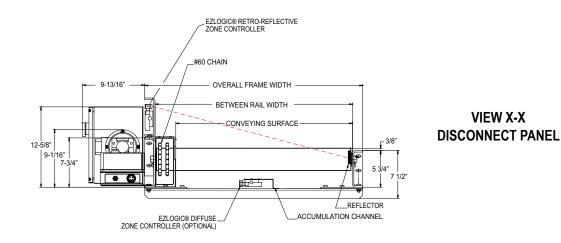
Conveyor shown with optional floor

supports

HOW IT WORKS

The conveyor is made up of accumulation zones. Each zone contains an individual zone drive interfaced to Hytrol's EZLogic® Zone Controllers, which sense product presence and control the accumulation and release of the zones by starting and stopping the zone drives.







• STANDARD SPECIFICATIONS

BED–Roller bed with 3 $\frac{1}{2}$ in. dia. x .300 wall unplated rollers spaced every 6 in. Tread rollers mounted in 5 $\frac{3}{4}$ in. x 4 ga. channel on side opposite chain guard and 7 $\frac{3}{4}$ in. x 4 ga. channel on chain guard side. Bolted together with butt couplings.

DRIVE CHAIN-No. 60 roller-to-roller.

CHAIN GUARD-Formed steel guards totally enclose drive chains.

BEARINGS-Sealed, pre-lubricated ball bearings.

INFEED EYE

EZDrive™ System—Shaft mounted gearmotor located near center of each zone. ¾ HP - 3 PH 60 Hz. Totally enclosed fan cooled. 230 or 460 V (specify voltage). Includes EZDrive™ Disconnect Panel. Power is distributed zone to zone through pluggable cordsets. Power is connected from the starter box to the motor via "SO" type cord. Please contact factory if local code requires other than the standard power distribution techniques described.

ACCUMULATION ZONE LENGTHS-60 in., 72 in., 84 in., 96 in., 108 in., 120 in. Frame lengths will change with zone lengths.

IOP

EZLOGIC^{*} **ZONE CONTROLLER**—Located in each zone (Retro-Reflective). NEMA 1, 2, IP 62. UL Approved.

IOP—Provides 27VDC, 100 watt power for EZLogic^{*} accumulation system - contains slots for 4 input/output boards. Should be located near disconnect panel. See chart for maximum quantity of zones. Requires 120VAC or 230VAC single phase input.


CONVEYING SPEED-Constant 26.5 FPM.

CAPACITY—Maximum load per linear foot of conveyor 2000 lbs. Maximum unit load 5000 lbs per zone. Zones longer than 6 ft. may require an additional floor support depending on product load.

FLOOR SUPPORTS-Now supplied as optional equipment.

DISCONNECT	230V	460V
PANEL	3 Ph. 60 Hz	3 Ph. 60 Hz
SINGLE OUTPUT	1-3 ZONES	1-6 ZONES
DUAL OUTPUT	4-6 ZONES	7-12 ZONES

† Note: Infeed Wake-Up Eye used only on terminating infeed end of conveyor. Not used when connecting to upstream EZLogic^{*} conveyor through power supply isolation cable.



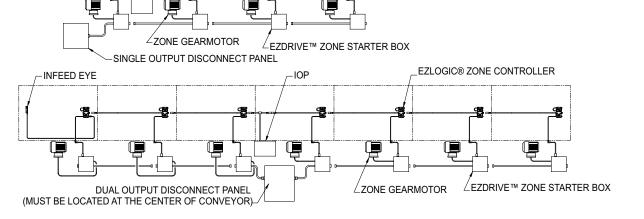


0

 \wedge

LH CHAIN

GUARD



EZLOGIC® ZONE CONTROLLER

EZLOGIC[®] ACCUMULATION SYSTEM

Hytrol's EZLogic^{*}, or "Electronic Zero-pressure Logic" Accumulation System, combines the sensing accuracy of photo-electronics with discrete electronic logic control without the use of a PLC or pneumatic logic components. The EZLogic^{*} Accumulation System provides many features including:

Zero-Pressure Accumulation of Product

Zone Stop - Function is built in. Any zone may be transformed into a workstation by connecting a dry contact switching device to the auxiliary port of the EZLogic^{*} Zone Controller. This feature is always used at the discharge end of the conveyor line, and may be used at any other location where a zone stop is required.

Dynamic Zone Allocation - Automatically adjusts the conveyor's zone length to accommodate the length of the product being conveyed. Improves conveyor efficiency and system flexibility.

Sleep Feature – Stops tread rollers from turning when no product is present, reducing noise, reducing energy consumption and extending roller bearing life.

Unloading Zone Feature - Zone On Delay – Timer delays the zone immediately upstream from a removed load, preventing it from driving for a set time. This feature is ideal where loads are routinely removed from the conveyor with a lift truck.

Loading Zone Feature – Zone detects load being placed onto the conveyor with a fork truck and stops the zone from driving and automatically prevents any loads in zones upstream from entering loading area.

HYTRO

OPTIONAL EQUIPMENT

FLOOR SUPPORTS—HSF Type floor supports are available for a wide range of elevations. Specify top of roller elevation. One support required at every bed joint and ends of conveyor. Holes in feet for lagging to floor. Includes knee braces HSF-11 and above.

CONVEYING SPEED-Other constant and variable speeds available, contact factory.

EZDrive[®] System:

- Variable Frequency Drive for adjusting conveying speed or adjusting acceleration and deceleration time.

EZLogic[®] – See EZLogic[®] Components Page.

